

















BONNEVILLE

A legend was born the day the Triumph Bonneville was named to commemorate a Triumph breaking the motorcycle speed record on the famous Bonneville Salt Flats.

Synonymous with the rebellion and independence of its heyday, today's Bonneville is powered by a fuel injected, air-cooled, 865cc parallel twin that still delivers that unique Triumph sound and feeling.

Celebrating 50 years since the original 650cc Bonneville rolled off the production line, the new 2009 Triumph Bonneville gets an authentic 70's look that's sure to appeal to riders of all ages and experience.





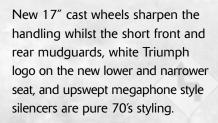












It's a legendary classic that has matured over the years but still remains true to its original roots.









BONNEVILLE Jet Black



BONNEVILLE Fusion White

SPECIFICATIONS - BONNEVILLE

ino.		Air cooled DOHC parallel twin 3600 fining internal
Туре		Air-cooled, DOHC, parallel-twin, 360° firing interval
Capacity		865cc
Bore/Stroke		90 x 68mm
Fuel System		Multipoint sequential electronic fuel injection with SAI
Final Drive		X ring chain
Clutch		Wet, multi-plate
Gearbox		5-speed
CHASSIS, RUI	nning gear <i>f</i>	ND DISPLAYS:
Frame		Tubular steel cradle
Swingarm		Twin-sided, tubular steel
Wheels	Front	Aluminium cast aluminium alloy, 7-spoke, 17 x 3.0 inch
	Rear	Aluminium cast aluminium alloy, 7-spoke, 17 x 3.5 inch
Tyres	Front	110/70 R17
	Rear	130/80 R17
Suspension	Front	Kayaba 41mm forks, 120mm travel
	Rear	Kayaba chromed spring twin shocks with adjustable preload, 100mm rear wheel travel
Brakes	Front	Single 310mm disc, Nissin 2-piston floating caliper
	Rear	Single 255mm disc, Nissin 2-piston floating caliper
Instrument display/functions		Analogue speedometer with odometer and trip information
DIMENSIONS	AND CAPACIT	TES:
Length		2144mm (84.3in)
Width (Handlebars)		748mm (29.4in)
Height		1100mm (43.3in)
Seat Height		751mm (29.5in)
Wheelbase		1454mm (57.2in)
Rake/Trail		27°/106mm
Dry Weight		203kg (447lbs)
Fuel Tank Capacity		16.0 litres (3.5 gal / 4.2 US gals)
PERFORMANCE:		(MEASURED AT CRANKSHAFT TO DIN 70020)
Maximum Power		68PS / 67bhp / 50kW @ 7500rpm
Maximum Torque		69Nm / 51ft.lbf @ 5800rpm



BONNEVILLE SE

Just like the Bonneville, the Bonneville SE gets a distinctive 70's look of its own, but with the addition of special equipment to really set it apart.















A matching speedo and tacho set, polished alloy engine covers on the blacked out engine and a traditional Triumph tank badge are added to the Bonneville's distinctive styling. The new cast wheels, upswept silencers, 'shortie' mudguards and new lower and narrower seat with white Triumph logo are shared with the new Bonneville.

There's even a twin colour paint scheme available to go with that classic twin sound.

The result is pure Bonneville, just more of it.









BONNEVILLE SE Jet Black



BONNEVILLE SEPacific Blue and Fusion White

SPECIFICATIONS - BONNEVILLE SE

Capacity 865cc Bore/Stroke 90 x 68mm Fuel System Multipoint sequential electronic fuel injection with SAI Final Drive X ring chain Clutch Wet, multi-plate Gearbox 5-speed CHASSIS, RUNNING GEAR AND DISPLAYS: Frame Tubular steel cradle Swingarm Twin-sided, tubular steel Wheels Front Aluminium cast aluminium alloy, 7-spoke, 17 x 3.0 inch Rear Aluminium cast aluminium alloy, 7-spoke, 17 x 3.5 inch Tyres Front 110/70 R17 Rear 130/80 R17 Suspension Front Kayaba 41mm forks, 120mm travel Rear Kayaba chromed spring twin shocks with adjustable preloa 100mm rear wheel travel Brakes Front Single 310mm disc, Nissin 2-piston floating caliper Rear Single 255mm disc, Nissin 2-piston floating caliper Analogue speedometer and tachometer with odometer and trip information DIMENSIONS AND CAPACITIES: Length 2144mm (84.3in) Width (Handlebars) 748mm (29.4in) Height 1100mm (43.3in) Seat Height 751mm (29.5in) Wheelbase 1454mm (57.2in) Rake/Trail 27°/106mm Dry Weight 203kg (447lbs) Fuel Tank Capacity 16.0 litres (3.5 gal / 4.2 US gals)	Туре		Air-cooled, DOHC, parallel-twin, 360° firing interval
Bore/Stroke 90 x 68mm Multipoint sequential electronic fuel injection with SAI Final Drive X ring chain Clutch Wet, multi-plate Gearbox 5-speed CHASSIS, RUNNING GEAR AND DISPLAYS: Frame Tubular steel cradle Swingarm Twin-sided, tubular steel Aluminium cast aluminium alloy, 7- spoke, 17 x 3.0 inch Rear Aluminium cast aluminium alloy, 7-spoke, 17 x 3.5 inch Tyres Front 110/70 R17 Rear 130/80 R17 Suspension Front Kayaba 41mm forks, 120mm travel Rear Kayaba chromed spring twin shocks with adjustable preloa 100mm rear wheel travel Brakes Front Single 310mm disc, Nissin 2-piston floating caliper Rear Single 255mm disc, Nissin 2-piston floating caliper Analogue speedometer and tachometer with odometer and trip information DIMENSIONS AND CAPACITIES: Length 2144mm (84.3in) Width (Handlebars) 748mm (29.4in) Height 1100mm (43.3in) Seat Height 751mm (29.5in) Wheelbase 1454mm (57.2in) Rake/Trail 27°/106mm Dry Weight 16.0 litres (3.5 gal / 4.2 US gals)			
Fuel System Multipoint sequential electronic fuel injection with SAI X ring chain Clutch Wet, multi-plate Gearbox 5-speed CHASSIS, RUNNING GEAR AND DISPLAYS: Frame Tubular steel cradle Swingarm Twin-sided, tubular steel Wheels Front Aluminium cast aluminium alloy, 7- spoke, 17 x 3.0 inch Rear Aluminium cast aluminium alloy, 7-spoke, 17 x 3.5 inch Tyres Front 110/70 R17 Rear 130/80 R17 Suspension Front Kayaba 41mm forks, 120mm travel Rear Kayaba chromed spring twin shocks with adjustable preloa 100mm rear wheel travel Brakes Front Single 310mm disc, Nissin 2-piston floating caliper Analogue speedometer and tachometer with odometer and trip information DIMENSIONS AND CAPACITIES: Length 2144mm (84.3in) Width (Handlebars) 748mm (29.4in) Height 1100mm (43.3in) Seat Height 751mm (29.5in) Wheelbase 1454mm (57.2in) Rake/Trail Dry Weight 16.0 litres (3.5 gal / 4.2 US gals)			
Final Drive X ring chain Clutch Wet, multi-plate Gearbox 5-speed CHASSIS, RUNNING GEAR AND DISPLAYS: Frame Tubular steel cradle Swingarm Twin-sided, tubular steel Wheels Front Aluminium cast aluminium alloy, 7-spoke, 17 x 3.0 inch Rear Aluminium cast aluminium alloy, 7-spoke, 17 x 3.5 inch Tyres Front 110/70 R17 Rear 130/80 R17 Suspension Front Kayaba 41mm forks, 120mm travel Rear Kayaba chromed spring twin shocks with adjustable prelocation form rear wheel travel Brakes Front Single 310mm disc, Nissin 2-piston floating caliper Instrument display/functions Analogue speedometer and tachometer with odometer and trip information DIMENSIONS AND CAPACITIES: Length 2144mm (84.3in) Width (Handlebars) 748mm (29.4in) Height 1100mm (43.3in) Seat Height 751mm (29.5in) Wheelbase 1454mm (57.2in) Rake/Trail 27°/106mm Dry Weight 203kg (447lbs) Fuel Tank Capacity 16.0 litres (3.5 gal / 4.2 US gals)			
Clutch Wet, multi-plate Gearbox 5-speed CHASSIS, RUNNING GEAR AND DISPLAYS: Frame Tubular steel cradle Swingarm Twin-sided, tubular steel Wheels Front Aluminium cast aluminium alloy, 7-spoke, 17 x 3.0 inch Rear Aluminium cast aluminium alloy, 7-spoke, 17 x 3.5 inch Tyres Front 110/70 R17 Rear 130/80 R17 Suspension Front Kayaba 41mm forks, 120mm travel Rear Kayaba chromed spring twin shocks with adjustable preloa 100mm rear wheel travel Brakes Front Single 310mm disc, Nissin 2-piston floating caliper Instrument display/functions Analogue speedometer and tachometer with odometer and trip information DIMENSIONS AND CAPACITIES: Length 2144mm (84.3in) Width (Handlebars) 748mm (29.4in) Height 1100mm (43.3in) Seat Height 751mm (29.5in) Wheelbase 1454mm (57.2in) Rake/Trail 27°/106mm Dry Weight 203kg (447lbs) Fuel Tank Capacity 16.0 litres (3.5 gal / 4.2 US gals)	•		
Gearbox CHASSIS, RUNNING GEAR AND DISPLAYS: Frame Tubular steel cradle Swingarm Twin-sided, tubular steel Wheels Front Aluminium cast aluminium alloy, 7- spoke, 17 x 3.0 inch Rear Aluminium cast aluminium alloy, 7-spoke, 17 x 3.5 inch Tyres Front 110/70 R17 Rear 130/80 R17 Suspension Front Kayaba 41mm forks, 120mm travel Rear Kayaba chromed spring twin shocks with adjustable preloa 100mm rear wheel travel Brakes Front Single 310mm disc, Nissin 2-piston floating caliper Rear Single 255mm disc, Nissin 2-piston floating caliper Instrument display/functions Analogue speedometer and tachometer with odometer and trip information DIMENSIONS AND CAPACITIES: Length 2144mm (84.3in) Width (Handlebars) 748mm (29.4in) Height 1100mm (43.3in) Seat Height 751mm (29.5in) Wheelbase 1454mm (57.2in) Rake/Trail 27°/106mm Dry Weight 203kg (447lbs) Fuel Tank Capacity 16.0 litres (3.5 gal / 4.2 US gals)			, , , , , , , , , , , , , , , , , , ,
CHASSIS, RUNNING GEAR AND DISPLAYS: Frame Tubular steel cradle Swingarm Twin-sided, tubular steel Wheels Front Aluminium cast aluminium alloy, 7- spoke, 17 x 3.0 inch Rear Aluminium cast aluminium alloy, 7-spoke, 17 x 3.5 inch Tyres Front 110/70 R17 Rear 130/80 R17 Suspension Front Kayaba 41mm forks, 120mm travel Rear Kayaba chromed spring twin shocks with adjustable preloa 100mm rear wheel travel Brakes Front Single 310mm disc, Nissin 2-piston floating caliper Rear Single 255mm disc, Nissin 2-piston floating caliper Instrument display/functions Analogue speedometer and tachometer with odometer and trip information DIMENSIONS AND CAPACITIES: Length 2144mm (84.3in) Width (Handlebars) 748mm (29.4in) Height 1100mm (43.3in) Seat Height 751mm (29.5in) Wheelbase 1454mm (57.2in) Rake/Trail 27°/106mm Dry Weight 203kg (447lbs) Fuel Tank Capacity 16.0 litres (3.5 gal / 4.2 US gals)	Clutch		
Frame Tubular steel cradle Swingarm Twin-sided, tubular steel Wheels Front Aluminium cast aluminium alloy, 7- spoke, 17 x 3.0 inch Rear Aluminium cast aluminium alloy, 7-spoke, 17 x 3.5 inch Tyres Front 110/70 R17 Rear 130/80 R17 Suspension Front Kayaba 41mm forks, 120mm travel Rear Kayaba chromed spring twin shocks with adjustable preloa 100mm rear wheel travel Brakes Front Single 310mm disc, Nissin 2-piston floating caliper Rear Single 255mm disc, Nissin 2-piston floating caliper Instrument display/functions Analogue speedometer and tachometer with odometer and trip information DIMENSIONS AND CAPACITIES: Length 2144mm (84.3in) Width (Handlebars) 748mm (29.4in) Height 1100mm (43.3in) Seat Height 751mm (29.5in) Wheelbase 1454mm (57.2in) Rake/Trail 27°/106mm Dry Weight 203kg (447lbs) Fuel Tank Capacity 16.0 litres (3.5 gal / 4.2 US gals)			·
Swingarm Twin-sided, tubular steel Wheels Front Aluminium cast aluminium alloy, 7- spoke, 17 x 3.0 inch Rear Aluminium cast aluminium alloy, 7-spoke, 17 x 3.5 inch Tyres Front 110/70 R17 Rear 130/80 R17 Suspension Front Kayaba 41mm forks, 120mm travel Rear Kayaba chromed spring twin shocks with adjustable preloa 100mm rear wheel travel Brakes Front Single 310mm disc, Nissin 2-piston floating caliper Rear Single 255mm disc, Nissin 2-piston floating caliper Analogue speedometer and tachometer with odometer and trip information DIMENSIONS AND CAPACITIES: Length 2144mm (84.3in) Width (Handlebars) 748mm (29.4in) Height 1100mm (43.3in) Seat Height 751mm (29.5in) Wheelbase 1454mm (57.2in) Rake/Trail 27°/106mm Dry Weight 16.0 litres (3.5 gal / 4.2 US gals)	,	ning gear <i>A</i>	
Wheels Front Aluminium cast aluminium alloy, 7- spoke, 17 x 3.0 inch Rear Aluminium cast aluminium alloy, 7- spoke, 17 x 3.0 inch Tyres Front 110/70 R17 Rear 130/80 R17 Suspension Front Kayaba 41mm forks, 120mm travel Rear Kayaba chromed spring twin shocks with adjustable preloa 100mm rear wheel travel Brakes Front Single 310mm disc, Nissin 2-piston floating caliper Rear Single 255mm disc, Nissin 2-piston floating caliper Instrument display/functions Analogue speedometer and tachometer with odometer and trip information DIMENSIONS AND CAPACITIES: Length 2144mm (84.3in) Width (Handlebars) 748mm (29.4in) Height 1100mm (43.3in) Seat Height 751mm (29.5in) Wheelbase 1454mm (57.2in) Rake/Trail 27°/106mm Dry Weight 203kg (447lbs) Fuel Tank Capacity 16.0 litres (3.5 gal / 4.2 US gals)	Frame		Tubular steel cradle
Rear Aluminium cast aluminium alloy, 7-spoke, 17 x 3.5 inch Tyres Front 110/70 R17 Rear 130/80 R17 Suspension Front Kayaba 41mm forks, 120mm travel Rear Kayaba chromed spring twin shocks with adjustable preloa 100mm rear wheel travel Brakes Front Single 310mm disc, Nissin 2-piston floating caliper Rear Single 255mm disc, Nissin 2-piston floating caliper Instrument display/functions Analogue speedometer and tachometer with odometer and trip information DIMENSIONS AND CAPACITIES: Length 2144mm (84.3in) Width (Handlebars) 748mm (29.4in) Height 1100mm (43.3in) Seat Height 751mm (29.5in) Wheelbase 1454mm (57.2in) Rake/Trail 27°/106mm Dry Weight 203kg (447lbs) Fuel Tank Capacity 16.0 litres (3.5 gal / 4.2 US gals)	Swingarm		Twin-sided, tubular steel
Tyres Front 110/70 R17 Rear 130/80 R17 Suspension Front Kayaba 41mm forks, 120mm travel Rear Kayaba chromed spring twin shocks with adjustable preloa 100mm rear wheel travel Brakes Front Single 310mm disc, Nissin 2-piston floating caliper Rear Single 255mm disc, Nissin 2-piston floating caliper Instrument display/functions Analogue speedometer and tachometer with odometer and trip information DIMENSIONS AND CAPACITIES: Length 2144mm (84.3in) Width (Handlebars) 748mm (29.4in) Height 1100mm (43.3in) Seat Height 751mm (29.5in) Wheelbase 1454mm (57.2in) Rake/Trail 27°/106mm Dry Weight 203kg (447lbs) Fuel Tank Capacity 16.0 litres (3.5 gal / 4.2 US gals)	Wheels	Front	Aluminium cast aluminium alloy, 7- spoke, 17 x 3.0 inch
Rear 130/80 R17 Suspension Front Kayaba 41mm forks, 120mm travel Rear Kayaba chromed spring twin shocks with adjustable preloa 100mm rear wheel travel Brakes Front Single 310mm disc, Nissin 2-piston floating caliper Rear Single 255mm disc, Nissin 2-piston floating caliper Instrument display/functions Analogue speedometer and tachometer with odometer and trip information DIMENSIONS AND CAPACITIES: Length 2144mm (84.3in) Width (Handlebars) 748mm (29.4in) Height 1100mm (43.3in) Seat Height 751mm (29.5in) Wheelbase 1454mm (57.2in) Rake/Trail 27°/106mm Dry Weight 203kg (447lbs) Fuel Tank Capacity 16.0 litres (3.5 gal / 4.2 US gals)		Rear	Aluminium cast aluminium alloy, 7-spoke, 17 x 3.5 inch
Rear Kayaba 41mm forks, 120mm travel Rear Kayaba 41mm forks, 120mm travel Rear Kayaba chromed spring twin shocks with adjustable preloa 100mm rear wheel travel Brakes Front Single 310mm disc, Nissin 2-piston floating caliper Rear Single 255mm disc, Nissin 2-piston floating caliper Instrument display/functions Analogue speedometer and tachometer with odometer and trip information DIMENSIONS AND CAPACITIES: Length 2144mm (84.3in) Width (Handlebars) 748mm (29.4in) Height 1100mm (43.3in) Seat Height 751mm (29.5in) Wheelbase 1454mm (57.2in) Rake/Trail 27°/106mm Dry Weight 203kg (447lbs) Fuel Tank Capacity 16.0 litres (3.5 gal / 4.2 US gals)	Tyres	Front	110/70 R17
Rear Kayaba chromed spring twin shocks with adjustable preloa 100mm rear wheel travel Brakes Front Single 310mm disc, Nissin 2-piston floating caliper Rear Single 255mm disc, Nissin 2-piston floating caliper Instrument display/functions Analogue speedometer and tachometer with odometer and trip information DIMENSIONS AND CAPACITIES: Length 2144mm (84.3in) Width (Handlebars) 748mm (29.4in) Height 1100mm (43.3in) Seat Height 751mm (29.5in) Wheelbase 1454mm (57.2in) Rake/Trail 27°/106mm Dry Weight 203kg (447lbs) Fuel Tank Capacity 16.0 litres (3.5 gal / 4.2 US gals)		Rear	130/80 R17
Brakes Front Single 310mm disc, Nissin 2-piston floating caliper Rear Single 255mm disc, Nissin 2-piston floating caliper Instrument display/functions Analogue speedometer and tachometer with odometer and trip information DIMENSIONS AND CAPACITIES: Length 2144mm (84.3in) Width (Handlebars) 748mm (29.4in) Height 1100mm (43.3in) Seat Height 751mm (29.5in) Wheelbase 1454mm (57.2in) Rake/Trail 27°/106mm Dry Weight 203kg (447lbs) Fuel Tank Capacity 16.0 litres (3.5 gal / 4.2 US gals)	Suspension	Front	Kayaba 41mm forks, 120mm travel
Rear Single 255mm disc, Nissin 2-piston floating caliper Instrument display/functions Analogue speedometer and tachometer with odometer and trip information DIMENSIONS AND CAPACITIES: Length 2144mm (84.3in) Width (Handlebars) 748mm (29.4in) Height 1100mm (43.3in) Seat Height 751mm (29.5in) Wheelbase 1454mm (57.2in) Rake/Trail 27°/106mm Dry Weight 203kg (447lbs) Fuel Tank Capacity 16.0 litres (3.5 gal / 4.2 US gals)		Rear	Kayaba chromed spring twin shocks with adjustable preload, 100mm rear wheel travel
Instrument display/functions Analogue speedometer and tachometer with odometer and trip information DIMENSIONS AND CAPACITIES: Length 2144mm (84.3in) Width (Handlebars) 748mm (29.4in) Height 1100mm (43.3in) Seat Height 751mm (29.5in) Wheelbase 1454mm (57.2in) Rake/Trail 27°/106mm Dry Weight 203kg (447lbs) Fuel Tank Capacity 16.0 litres (3.5 gal / 4.2 US gals)	Brakes	Front	Single 310mm disc, Nissin 2-piston floating caliper
and trip information DIMENSIONS AND CAPACITIES: Length 2144mm (84.3in) Width (Handlebars) 748mm (29.4in) Height 1100mm (43.3in) Seat Height 751mm (29.5in) Wheelbase 1454mm (57.2in) Rake/Trail 27°/106mm Dry Weight 203kg (447lbs) Fuel Tank Capacity 16.0 litres (3.5 gal / 4.2 US gals)		Rear	Single 255mm disc, Nissin 2-piston floating caliper
Length 2144mm (84.3in) Width (Handlebars) 748mm (29.4in) Height 1100mm (43.3in) Seat Height 751mm (29.5in) Wheelbase 1454mm (57.2in) Rake/Trail 27°/106mm Dry Weight 203kg (447lbs) Fuel Tank Capacity 16.0 litres (3.5 gal / 4.2 US gals)	Instrument display/functions		
Width (Handlebars) 748mm (29.4in) Height 1100mm (43.3in) Seat Height 751mm (29.5in) Wheelbase 1454mm (57.2in) Rake/Trail 27°/106mm Dry Weight 203kg (447lbs) Fuel Tank Capacity 16.0 litres (3.5 gal / 4.2 US gals)	DIMENSIONS A	and Capacit	TES:
Height 1100mm (43.3in) Seat Height 751mm (29.5in) Wheelbase 1454mm (57.2in) Rake/Trail 27°/106mm Dry Weight 203kg (447lbs) Fuel Tank Capacity 16.0 litres (3.5 gal / 4.2 US gals)	Length		2144mm (84.3in)
Seat Height 751mm (29.5in) Wheelbase 1454mm (57.2in) Rake/Trail 27°/106mm Dry Weight 203kg (447lbs) Fuel Tank Capacity 16.0 litres (3.5 gal / 4.2 US gals)	Width (Handleb	ars)	748mm (29.4in)
Wheelbase 1454mm (57.2in) Rake/Trail 27°/106mm Dry Weight 203kg (447lbs) Fuel Tank Capacity 16.0 litres (3.5 gal / 4.2 US gals)	Height		1100mm (43.3in)
Rake/Trail 27°/106mm Dry Weight 203kg (447lbs) Fuel Tank Capacity 16.0 litres (3.5 gal / 4.2 US gals)	Seat Height		751mm (29.5in)
Dry Weight 203kg (447lbs) Fuel Tank Capacity 16.0 litres (3.5 gal / 4.2 US gals)	Wheelbase		1454mm (57.2in)
Fuel Tank Capacity 16.0 litres (3.5 gal / 4.2 US gals)	Rake/Trail		27°/106mm
	Dry Weight		203kg (447lbs)
PERFORMANCE: (MEASURED AT CRANKSHAFT TO DIN 70020)	Fuel Tank Capacity		16.0 litres (3.5 gal / 4.2 US gals)
INLASCRED AT CIVITALITY TO DITY 70020)	PERFORMANCE:		(MEASURED AT CRANKSHAFT TO DIN 70020)
Maximum Power 68PS / 67bhp / 50kW @ 7500rpm	Maximum Power		68PS / 67bhp / 50kW @ 7500rpm



BONNEVILLE T100

Quite simply, a true classic in every sense.

The Bonneville T100 recaptures the classic 60's styling with a wide selection of features. Two-tone paint, spoked wheels, fork gaiters, twin 'peashooter' style exhaust silencers, chrome engine covers, black instrument surrounds with tachometer and a Triumph logo on the seat complete that classic look.

Now in its 50th anniversary year, the Bonneville name rides triumphantly on with the T100 in 2009.

















While the styling is pure 60's, the engineering is right up to date.

Like all 2009 Bonnevilles, the T100 benefits from the latest incarnation of Triumph's legendary 865cc parallel twin, which is now fuel injected. This bike will not only stop people in their tracks, but with disc brakes front and rear, it will stop you nicely too.

This is without doubt a classic motorcycle for the modern rider.







T100 Jet Black and Fusion White



Forest Green and New England White



T100Claret and Aluminium Silver

SPECIFICATIONS - BONNEVILLE T100

Туре		Air-cooled, DOHC, parallel-twin, 360° firing interval
Capacity		865cc
Bore/Stroke		90 x 68mm
Fuel System		Multipoint sequential electronic fuel injection with SAI
Final Drive		X ring chain
Clutch		Wet, multi-plate
Gearbox		5-speed
CHASSIS, RU	nning gear <i>A</i>	and displays:
Frame		Tubular steel cradle
Swingarm		Twin-sided, tubular steel
Wheels	Front	36-spoke 19 x 2.5in
	Rear	40-spoke 17 x 3.5in
Tyres	Front	100/90 19
	Rear	130/80 R17
Suspension	Front	Kayaba 41mm forks, 120mm travel
	Rear	Kayaba chromed spring twin shocks with adjustable preload, 106mm rear wheel travel
Brakes	Front	Single 310mm disc, Nissin 2-piston floating caliper
	Rear	Single 255mm disc, Nissin 2-piston floating caliper
Instrument display/functions		Analogue speedometer and tachometer with odometer and trip information
DIMENSION	S AND CAPACIT	IES:
Length		2230mm (87.8in)
Width (Handle	ebars)	740mm (29.1in)
Height		1100mm (43.3in)
Seat Height		775mm (30.5in)
Wheelbase		1500mm (59.1in)
Rake/Trail		28°/110mm
Dry Weight		205kg (451lbs)
Fuel Tank Capacity		16.0 litres (3.5 gal / 4.2 US gals)
PERFORMANCE:		(MEASURED AT CRANKSHAFT TO DIN 70020)
Maximum Power		68PS / 67bhp / 50kW @ 7500rpm



THRUXTON

When you are named after the legendary Thruxton racers of the 60's that inspired so many of the Café racers of the time, there's a lot to live up to.

Hence the authentic styling that looks fast even when standing still. Low rise bars, a sporting riding position, spoked wheels, megaphone style silencers and a race inspired stripe from tank to tail would be enough for some, but not the Triumph Thruxton.









The riding experience has had just as much attention lavished on it. The fuel injected 865cc parallel twin engine is tuned for more performance and tamed by a floating front disc brake and two piston caliper complete with braided hoses. An 18" front wheel with an aluminium rim gives genuine looks and improved handling. The analogue tachometer helps you perfectly time gear changes and confirms the Thruxton is our sportiest Modern Classic.









THRUXTONJet Black and Gold Stripe



THRUXTONTornado Red and White Stripe

SPECIFICATIONS - THRUXTON

Туре		Air-cooled, DOHC, parallel-twin, 360° firing interval
Capacity		865cc
Bore/Stroke		90 x 68mm
		Multipoint sequential electronic fuel injection with SAI
Fuel System Final Drive		X ring chain
Clutch		Wet, multi-plate
Gearbox		5-speed
	NNING GEAR A	AND DISPLAYS:
Frame	THIT GLARY	Tubular steel cradle
Swingarm		Twin-sided, tubular steel
Wheels	Front	36-spoke 18 x 2.5in, aluminium rim
VVIICCIS	Rear	40-spoke 17 x 3.5in, aluminium rim
Tyres	Front	100/90 18
Tyres	Rear	130/80 R17
Suspension	Front	Kayaba 41mm forks with adjustable preload, 120mm travel
Suspension	Rear	Kayaba chromed spring twin shocks with adjustable preload, 106mm rear wheel travel
Brakes	Front	Single 320mm floating disc, Nissin 2-piston floating caliper
	Rear	Single 255mm disc, Nissin 2-piston floating caliper
Instrument display/functions		Analogue speedometer and tachometer with odometer and trip information
DIMENSIONS	AND CAPACIT	TES:
Length		2150mm (84.6in)
Width (Handle	bars)	695mm (27.4in)
Height		1095mm (43.1in)
Seat Height		790mm (31.1in)
Wheelbase		1490mm (56.7in)
Rake/Trail		27°/97mm
Dry Weight		205kg (451lbs)
Fuel Tank Capacity		16.0 litres (3.5 gal / 4.2 US gals)
PERFORMANCE:		(MEASURED AT CRANKSHAFT TO DIN 70020)
Maximum Power		70PS / 69bhp / 51kW @ 7400rpm
Maximum Torque		70Nm 52ft.lbf @ 5800rpm



SCRAMBLER

Inspired by the 60's Triumph off road sports motorcycles that were stripped down for a purpose, the Scrambler demands attention wherever it goes with its own purposeful look.

The legendary air-cooled 865cc parallel twin is now fuel injected and with a 270 degree crank delivers a distinctive exhaust note through the stylish high swept chromed side pipes you can't fail to notice.









Add classic 60's styling details including fork gaiters, white seat piping plus two new colour options of Jet Black and Matt Khaki Green and it won't take long to realise why the Scramblers of the past were the choice of Hollywood icons of the era. And why they're perfect for today's urban jungle or great escapes into the countryside.









SCRAMBLER Jet Black



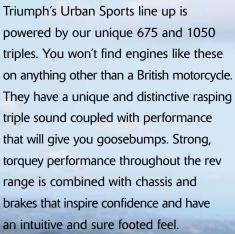
SCRAMBLER Matt Khaki Green

SPECIFICATIONS - SCRAMBLER

Туре		Air-cooled, DOHC, parallel-twin, 270° firing interval
Capacity		865cc
Bore/Stroke		90 x 68mm
Fuel System		Multipoint sequential electronic fuel injection with SAI
Final Drive		X ring chain
Clutch		Wet, multi-plate
Gearbox		5-speed
CHASSIS, RU	nning gear <i>i</i>	and displays:
Frame		Tubular steel cradle
Swingarm		Twin-sided, tubular steel
Wheels	Front	36-spoke 19 x 2.5in
	Rear	40-spoke 17 x 3.5in
Tyres	Front	100/90 19
	Rear	130/80 17
Suspension	Front	Kayaba 41mm forks, 120mm travel
	Rear	Kayaba chromed spring twin shocks with adjustable preload, 106mm rear wheel travel
Brakes	Front	Single 310mm disc, Nissin 2-piston floating caliper
	Rear	Single 255mm disc, Nissin 2-piston floating caliper
Instrument dis	play/functions	Analogue speedometer with odometer and trip information
DIMENSION:	S AND CAPACIT	IES:
Length		2213mm (87.1in)
Width (Handlebars)		865mm (34.1in)
Height		1202mm (47.3in)
Seat Height		825mm (32.5in)
Wheelbase		1500mm (59.1in)
Rake/Trail		27.8°/105mm
Dry Weight		205kg (451lbs)
Fuel Tank Capacity		16.0 litres (3.5 gal / 4.2 US gals)
PERFORMANCE:		(MEASURED AT CRANKSHAFT TO DIN 70020)
Maximum Power		60PS / 59bhp / 44kW @ 6800rpm







There will always be those who need an extra cylinder to be like everyone else, but we're not buying into that. How about you?

Take a closer look at our 2009 Urban Sports range brochure for details or visit www.triumphmotorcycles.com



WE DON'T COPY, WE DON'T FOLLOW. WE DON'T DO SECOND BEST.



While other motorcycle manufacturers talk about individual freedom, a Triumph rider is what we would call a free individual. One who chooses a different route from the others. Someone who rides a bike for the pleasure the road gives them as well as looking good at the next set of lights.

You can take the usual cruiser route that everyone tells you is a bit rebellious, but how much of a rebel is actually in those who choose to ride that road? We know the answer. Now, are you ready to go your own way?

Take a closer look at our 2009 Cruiser range brochure for details or visit www.triumphmotorcycles.com



CRUISERS

A TRUE INDIVIDUAL DOESN'T RUN WITH THE PACK.



CLOTHING

Our inspiration comes from the classic machines we make and that means our clothing has to be unique and unmistakably classic Triumph too.

Our range of motorcycle clothing delivers great protection when needed and our classic range is no exception. Leather jackets, gloves, boots, jeans and T-shirts are all true to the style of the golden age of motorcycling.

That's why we're proud to say we produce a range of clothing that is genuine, authentic and Triumph down to the last stitch, button and zip.

Finally, we only use high quality leather and textiles to meet the Triumph standard. We don't accept anything less, because we know you wouldn't accept anything less either.

Take a look at our latest Clothing Brochure for details or visit www.triumphmotorcycles.com





ACCESSORIES

Classic styling doesn't stop with the bike.

There's more, because we have a range of accessories that come from the very same passion and commitment that creates a Triumph motorcycle in the first place.

Accessories for our Modern Classics have to be as impressive as our iconic twins. That means they have to be authentic and genuine. Our accessories are not just created as an after-thought, they are designed with every classic feature in mind.

How they will look is seriously considered from the start when we develop the bike. From screens to leather side panniers, chrome mirrors to performance accessories, all our accessories are Triumph through to the core, just like our motorcycles.







BONNEVILLE & BONNEVILLE SE

Photograph shows a Bonneville fitted with the Triumph Genuine Accessories below. Details of the full range of Triumph Genuine Accessories for you to customise your Bonneville or Bonneville SE are shown on the following pages or visit www.triumphmotorcycles.com

CONTEMPORARY SEAT - BROWN	A9700138
LEATHER CITY BAG - BROWN RH	A9528025
DRILLED SPROCKET COVER - BLACK	A9618085
CHAIN GUARD - CHROME	A9738035
LOCKING FILLER CAP	A9930170
CHROME CLUTCH LIFTER ARM	A9738075
SKID PLATE - BLACK ANODISED	A9708190





BONNEVILLE T100

Photograph shows a Bonneville T100 fitted with the Triumph Genuine Accessories below. Details of the full range of Triumph Genuine Accessories for you to customise your Bonneville T100 are shown on the following pages or visit www.triumphmotorcycles.com

QUICK RELEASE LONGHAUL SCREEN	I A9708204
KNEE PADS	A9718009
LEATHER SADDLE BAG - CLASSIC	A9528028
CHROME CLUTCH LIFTER ARM	A9738075
KING AND QUEEN SEAT	A9700133
OVAL STYLE MIRRORS - CHROME	A9638031
ENGINE DRESSER BARS	A9758048



QUICK RELEASE LONGHAUL SCREEN

A9708205 - Suitable for Bonneville and Bonnevile SE models

A9708204 - Suitable for Bonneville T100 models



QUICK RELEASE SUMMER SCREEN

A9708221

Suitable for Bonneville and Bonnevile SE models

A9708220

Suitable for Bonneville T100 models



ROADSTER SCREEN

A9748028

Suitable for Bonneville T100 models only



FLY SCREEN - COLOUR COORDINATED A9748021##



SUMMER SCREEN
A9748029
Suitable for Bonneville T100 models only



BAR END MIRROR - CHROME A9638056



SPEEDO FASCIA - CHROME A9738161 Suitable for Bonneville and Bonnevile SE models only



TACHO CONVERSION KIT
A9938042
Suitable for Bonneville T100 models only



FUEL FILLER CAP - LOCKABLE A9930170



CONTEMPORARY SEAT - BLACK/GREY A9700137



CONTEMPORARY SEAT - BROWN A9700138



ALCANTARA SEAT - BLACK A9701208 Complete with Rain Cover



SINGLE SEAT AND RACK KIT A9708097



KING AND QUEEN SEAT A9700133



GEL COMFORT SEAT A9700246



SISSY BAR LOW - CHROME A9738019 Can not be installed with King and Queen seat, A9700133



SISSY BAR HIGH - CHROME A9738018



FUEL FILLER CAP - BILLET STYLE A9730176



KNEE PADS A9718009



FORK GAITORS
A9638018
Suitable for Bonneville &
Bonneville SE models only



GRAB RAIL A9738017



ARROW 2/2 EXHAUST SYSTEM*
A9600349 - Suitable for Bonneville and Bonnevile SE models
A9600075 - Suitable for Bonneville T100 models
E Approved (noise) EC Directive 97/24 Chapter 9



ARROW 2/1 EXHAUST SYSTEM*
A9600350
Suitable for Bonneville and Bonnevile SE models
A9600053
Suitable for Bonneville T100 models
E Approved (noise) EC Directive 97/24 Chapter 9



ENGINE DRESSER BARS - CHROME A9758048



ACCESSORY SILENCERS*
A9608104
Suitable for Bonneville T100 models only



FRONT MUDGUARD - CHROME A9730054 Suitable for Bonneville T100 models only



CHAIN GUARD - CHROME A9738035



LIFTER ARM COVER - CHROME A9738075



SIDE STAND - CHROME A9738039 Suitable for Bonneville T100 models only



CENTRE STAND
A9758008
Suitable for Bonneville T100 models only



LEATHER SADDLE BAG - CLASSIC A9528028



LEATHER PANNIERS - TEARDROP A9528027



LEATHER CITY BAG A9528023 - Brown Pair A9528024 - Brown LH A9528025 - Brown RH



LEATHER CITY BAG A9528020 - Black Pair A9528021 - Black LH A9528022 - Black RH



MAGNETIC TANK BAG - BROWN A9528003



MAGNETIC TANK BAG - BLACK A9528002



LUGGAGE RACK - CHROME
A9738191
Vin specific product, please consult your authorised Triumph dealer



TANK BAG
A9510006
Capacity - expandable up to 20 litres



FABRIC PANNIERS
A9518025
Capacity - 12 litres per pannier



SKID PLATE - BLACK ANODISED A9708190



SKID PLATE - CLEAR ANODISED A9708044



CAM COVER - CHROME A9738034



DRILLED SPROCKET COVER - CHROME A9738160



DRILLED SPROCKET COVER - BLACK A9618085



HEADLAMP COVER KIT A9708107 - Ivory A9708105 - Red A9708106 - Yellow



CAM COVER KIT

A9618038-NE - Ivory

A9618038-CM - Red

A9618038-FA - Yellow



TANK PAD KIT
A9708104 - Ivory
A9708102 - Red
A9708103 - Yellow



COLOURED SIDE PANEL KIT
A9708077-NE - Ivory
A9708077-CM - Red
A9708077-FA - Yellow



BRAKE MASTER CYLINDER CAP - CHROME A9738061 Suitable for Bonneville T100 models only



ANODISED BRAKE RESERVOIR - FRONT A9628016 Suitable for Bonneville & Bonnevile SE models only



POLYCARBONATE SPROCKET COVER KIT A9618037



OVAL STYLE MIRRORS A9638032 - Drilled Stem A9638031 - Solid Stem Suitable for Bonneville T100 only



CHROME SIDE PANEL KIT A9738060



TEARDROP STYLE MIRRORS A9638034 - Drilled Stem A9638033 - Solid Stem Suitable for Bonneville T100 only







THRUXTON

Photographshows a Thruxton fitted with the Triumph Genuine Accessories below. Details of the full range of Triumph Genuine Accessories for you to customise your Thruxton are shown on the following pages or visit www.triumphmotorcycles.com

ACCESSORY SILENCER KIT*	A9608070	
CHAIN COVER - CHROME	A9738035	
GEL SEAT DUAL TOURING	A9700135	
CAM COVER - CHROME	A9738034	
ANODISED SKID PLATE - BLACK	A9708190	
BILLET FUEL FILLER CAP	A9730176	
CHROME LIFTER ARM COVER	A9738075	



ARROW 2/1 EXHAUST SYSTEM*
A9600053
E Approved (noise) EC Directive 97/24 Chapter 9



ARROW 2/2 EXHAUST SYSTEM*
A9600075
E Approved (noise) EC Directive 97/24 Chapter 9



ACCESSORY SILENCER KIT* A9608070



CHAIN COVER - CHROME A9738035



CAM COVER - CHROME A9738034



SIDE PANEL - CHROME A9738060



LIFTER ARM COVER - CHROME A9738075



SIDE STAND - CHROME A9730019



CENTRE STAND A9758100

^{*}Please refer to the rear cover for further information



SINGLE SEAT A9700134



GEL SEAT DUAL TOURING A9700135



GRAB RAIL - CHROME A9738017



KNEE PADS A9718009



FLY SCREEN KIT

A9748069-## - White Stripe

A9748070-## - Red Stripe

A9748071-## - Gold Stripe



FORK GAITORS A9638018



FUEL FILLER CAP, LOCKABLE A9930170



FUEL FILLER CAP - BILLET STYLE A9730176



SKID PLATE - CLEAR ANODISED A9708044



SKID PLATE - BLACK ANODISED A9708190



TANK BAG A9510006 Capacity - 12 litres per pannier



SPORTS PANNIER SET
A9518013
Capacity - expandable 24 litres to 48 litres





SCRAMBLER

Photograph shows a Scrambler fitted with the Triumph Genuine Accessories below. Details of the full range of Triumph Genuine Accessories for you to customise your Scrambler are shown on the following pages or visit www.triumphmotorcycles.com

HEADLAMP GRILLE	A9758024
SKID PLATE ANODISED - BLACK	A9708190
TACHO	A9938001
ENGINE DRESSER BARS - BLACK	A9758025
HANDLEBAR BRACE	A9638008
HANDLEBAR BRACE COVER	A9638013
BLACK MIRRORS	A9638012
SINGLE SEAT AND RACK	A9708096
DRILLED SPROCKET COVER - BLACK	A9618085



FLY SCREEN CLEAR A9708049



FLY SCREEN - COLOUR COORDINATED A9708027-##



HEADLAMP GRILLE A9758024



ENGINE DRESSER BARS - CHROME A9758015



ENGINE DRESSER BARS - BLACK A9758025



HANDLEBAR BRACE A9638008 HANDLEBAR BRACE COVER A9638013



TACHO A9938001



SKID PLATE - CLEAR ANODISED A9708044



SKID PLATE - BLACK ANODISED A9708190



ARROW EXHAUST SYSTEM*
A9600094
E Approved (noise) EC Directive 97/24 Chapter 9



ACCESSORY SILENCER KIT* A9608075



NUMBER BOARDS A9708039 Cannot be installed with Arrow Exhaust Systems Numbers not included



GEL SEAT A9700136



SINGLE SEAT AND RACK A9708096 - White piping A9708097 - Black piping



FUEL FILLER CAP - LOCKABLE A9930170



FUEL FILLER CAP - BILLET STYLE A9730176



SISSY BAR - CHROME A9738019 - Low A9738018 - High




GRAB RAIL - CHROME A9738017



ANODISED BRAKE RESERVOIR - FRONT A9628016



BLACK MIRROR KIT A9638012



DRILLED SPROCKET COVER - BLACK A9618085



LIFTER ARM COVER - CHROME A9738075



CHAIN GUARD - CHROME A9738035



CENTRE STAND A9758013



KNEE PADS A9718009



TANK BAG
A9510006
Cannot be installed with Tacho Kit, A9938001



LEATHER CITY BAG A9528021 - Black LH A9528024 - Brown LH



ALL WEATHER COVER
A9930209 - All Modern Classic Models

DUST COVERA9930208 - All Modern Classic Models



TOOLKIT A9930215



TRIUMPH BATTERY OPTIMISER
A9930218



UNION FLAG BADGE T3900074

SIXTY8 BADGE A9930028



TRIUMPH DISC LOCK
A9810000
SRA Approved/Sold Secure
Complete with carry pouch

NOT PICTURED

ALARM AND IMMOBILISER - ALL MODELS A9808084

AUXILIARY POWER SOCKET KIT - ALL MODELS A9938015

OPTIMATE ADAPTOR - ALL MODELS A9930011

MODERN CLASSICS RIDER ESSENTIALS